

Instruction on How to Submit a Full Paper Submission in Organic Eprints for the 4th African Organic Conference 2018

You'll find Organic eprints here: http://www.orgprints.org/

Contents

Introduction	2
Help	2
Deposit your paper	6
Deposit your paper Eprint type	6
Details	7
Subjects	9
Affiliation	10
Upload	11
FP7-projects	12
Upload	13
Save for later	

Important dates for Full Paper Submission

- Deadline for submission: June 30, 2018
- Final decision: August 15, 2018
- Conference registration: Early payment August 31, 2018

Please note: Paper submission (full paper, not more than 6 pages in A4, 1.5 spacing, Times New Romans 12 font size)

Important Websites:

- Organic eprints: www.orgprints.org
- Registration: http://www.afronet.bio/events.html



Introduction

For submitting papers to the fourth African Organic Conference (4th AOC) to be held on November 5 - 8, 2018 in Cameroon, the Organic Eprints Archive will be used (**www.orgprints.org**). Accepted papers will be made available at the Archive as open and searchable online proceedings after they are accepted. You can find the papers and proceedings from the 3rd AOC **here**. These guidelines explain the most important steps that need to be taken for submitting a paper to Organic Eprints, including screenshots with explanations.

Help

Should you have problems submitting your contribution or questions related to Organic Eprints, please contact

- Timothy Ipoola Olabiyi, Ladoke Akintola University of Technology, Nigeria www.lautech.edu.ng, E-Mail: t.olabiyi@yahoo.co.uk
- Victor Olowe, Federal Unviersity of Agriculture, Nigeria, E-mail: owebaba@yahoo.com
- o Khalid Azim, INRA-CRRA, Morocco, E-mail: azim.khalid@yahoo.fr
- Ilse A. Rasmussen, ICROFS, Denmark. http://www.icrofs.org E-mail: IlseA.Rasmussen@icrofs.org.

Short explanation

Login to Organic Eprints (new users: register, see p. 3) Click "Manage deposits" and "New item" (see p. 6)

IMPORTANT: choose eprint type "Submit a paper or poster to a conference" (see p. 6)

Add relevant details (see p. 7-9)

IMPORTANT: choose affiliation "International conferences" -> "2018: 4th African Organic

Conference" (see p. 10)

Upload your paper (see p. 11-12)

IMPORTANT: click "Deposit item now" (see p. 13)

After you have deposited your paper,

- You will receive an email receipt from the congress organizers within 7 days confirming that your paper has been submitted
 - o If you do not receive a receipt, please check to make sure that you finished depositing your paper by clicking the "Deposit item now" button.
 - If you still do not receive a receipt, contact Timothy Ipoola Olabiyi t.olabiyi@yahoo.co.uk

The paper will go through a review process, and you will be notified of the outcome by August 31, 2018.



Register as user

If you're not already a registered user, please register by creating an account, otherwise login.



To register: Click "Create account"

Fill in the required fields

Create Account

You need to register in order to be able to deposit items in the repository.

As a registered user you will be able to manage your items, up to the point of submitting them for Editorial Review. If the review is successful your item will be deposited in the repository, if it is unsuccessful it will be returned to you with editorial comments.

In addition to managing your items a registered user can set up alert options, so that email notifications are sent when new items are placed in the repository.

Please complete the details on this page to register with Organic Eprints.

The registration process uses email to send you details of how to activate your account. You must then check your email and activate your password. Once activated you can start to use the registered features of the repository.

If you have already registered but have forgotten your username or password, click here to set a new password.



Click "Register" and the screen will look like this:



home about browse search latest help

Login | Create Account

Register

You have registered with username Ilse2.

This registration will not be activated until you visit the confirmation URL which has been emailed to ilse.zmsmussen@mail.bele.dk

Click "Activate your password" in the email you receive:



Password Activation

Dear User,

Thank you for your interest in Organic Eprints.

You now need to activate your password. This will expire in 1 week.

Your username is: Ilse2.

After you have successfully confirmed your password, you can deposit items here.

Once you have confirmed your identity you may also subscribe to the email alerts service, to be automatically informed of new deposits in the repository in your chosen subject areas in a daily, weekly or monthly digest.

Have your username and password ready when visiting any of the above pages.

This message was generated automatically by software. If you have any questions, then please contact us.

eprints@orgprints.org

Organic Eprints http://orgprints.org/ eprints@orgprints.org

Once you are logged in to Organic Eprints, the top of the pages will look like this:



home about browse search latest help

Logged in as Rasmussen, Researcher IIse A. | Manage deposits (Profile) Saved searches | Logout

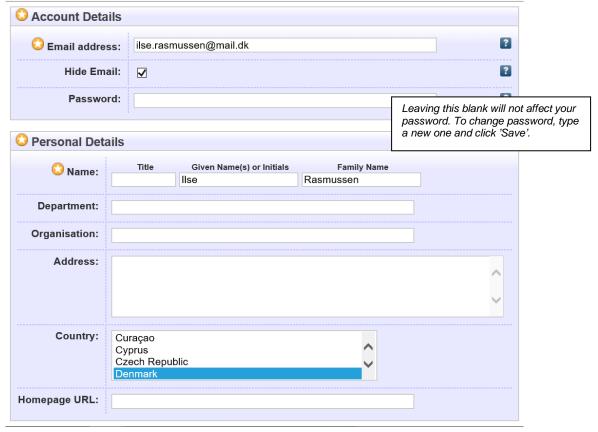
Welcome to Organic Eprints version 3

Click on 'Profile' to fill in more details.





Click on 'Edit' to edit your account information. Please fill in at least your country.



Page 5/15



Deposit your paper

On the "Manage deposits" page, click "New item"



Eprint type

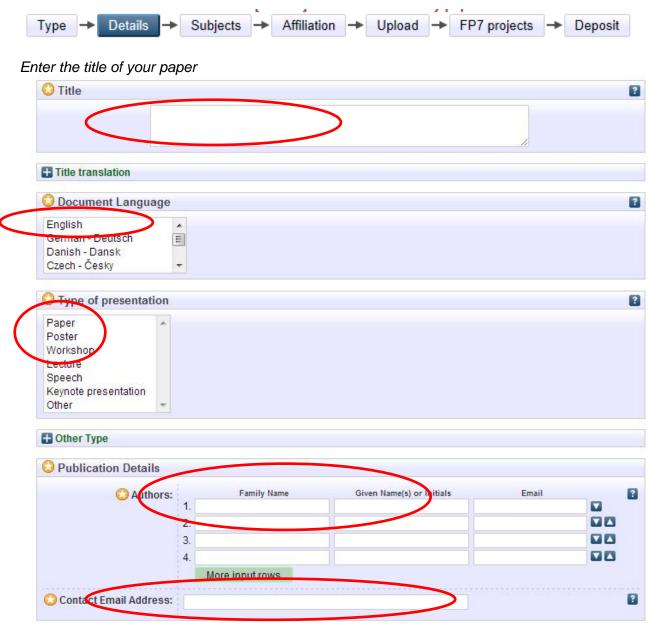


Choose "Submit a paper or poster to a conference", and then click "Next".





Details



Enter additional information

- Language
- Type of presentation
- Enter names and emails of authors
- Enter contact email of corresponding author



Enter abstract/summary

- Choose relevant keywords
 - o expand the "Keywords" field and enter free keywords



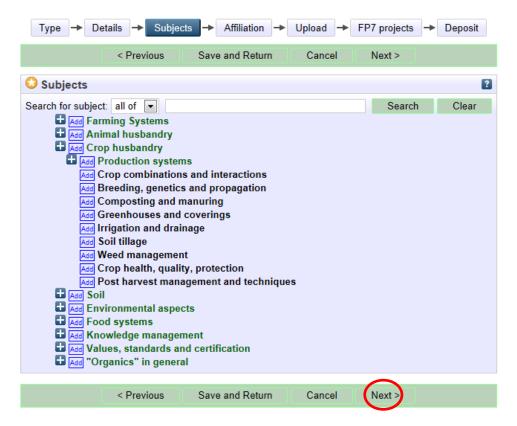
Click "Next".



Subjects



Add relevant subjects by expanding the trees (click the '+') and clicking "Add". Do not add more than 3-4 subjects.



Click "Next"



<u>Affiliation</u>



Add the 2018: 4th African organic Conference under the Interenational Conference



Find and add your own affiliations, e.g. project, organization etc.



Click "Next"



Upload

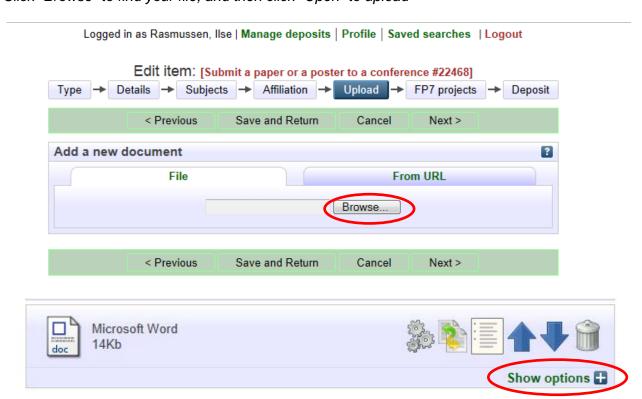


Give your paper file a relevant name

Important: File names should follow some rules. This includes:

- Do not use special characters in the file name (e.g. blanks, accents, ü, ø etc.)
- Choose a clear name for your file, preferably following the format "authorname_aoc_year_keyword.doc"

Click "Browse" to find your file, and then click "Open" to upload



Click the "+" next to "Show options"



- For "Content type", choose "Submitted version"
- For "Language", choose "English"
- For "Type", choose "Microsoft Word"
- For "Visible to", choose "Anyone" (it will not be visible to others until it has been accepted)
- If you want, you can choose a Creative commons license
- Do not choose an embargo expiry date

Important: Click "Update Metadata"



Click "Next"

FP7-projects



If your paper is an output from an EU-project (FP7 or H2020), click yes and enter the agreement number, otherwise just click "Next".



Deposit



Read the Deposit Agreement, and deposit your paper



After submission you will see these messages:

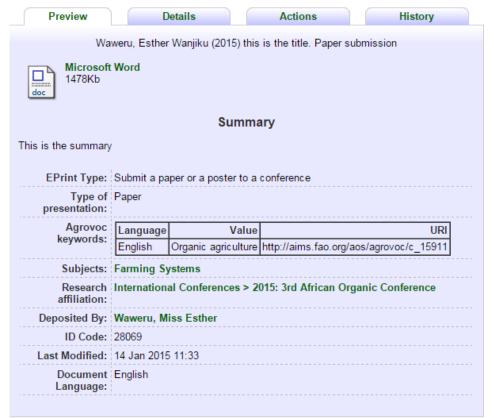


Your contribution will not be uploaded into the main archive and thus appear on the public website until shortly before the congress.

Below you can see how your contribution will look:



This item is in review. It will not appear in the repository until it has been checked by an editor.



To check later whether your contribution has been deposited properly, go to "Manage deposits". Your contribution should be listed as this:



After you have deposited your paper,

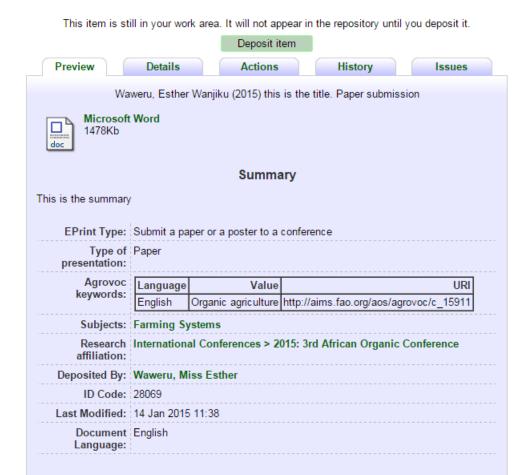
- You will receive an email receipt from the congress organizers within 7 days confirming that your paper has been submitted
 - If you do not receive a receipt, please check to make sure that you finished depositing your paper by clicking the "Deposit item now" button.
 - If you still do not receive a receipt, contact Timothy Ipoola Olabiyi t.olabiyi@yahoo.co.uk

The paper will go through a review process, and you will be notified of the outcome by August 31, 2018.

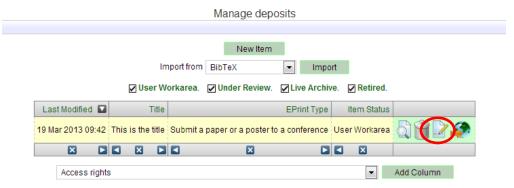


Save for later

If you choose "Save for later", you can see a preview and edit if needed (Details tab)



If you log out of Organic eprints without depositing your paper, you'll find it under "Manage deposits" later



You can then edit it by clicking the "Edit" symbol (Pencil and paper) and deposit it.