





Organic Agriculture Worldwide: Key results from the FiBL-IFOAM survey on organic agriculture worldwide 2015 Part 3: Organic agriculture in the regions 2013

Julia Lernoud and Helga Willer Research Institute of Organic Agriculture (FIBL), Frick, Switzerland © FiBL 2015

Organic Agriculture Worldwide: Key results from the FiBL-IFOAM survey on organic agriculture worldwide 2015: Part 3: Organic agriculture in the regions 2013

- Data compiled by the Research Institute of Organic Agriculture FiBL, Frick, Switzerland, in cooperation with the International Federation of Organic Agriculture Movements IFOAM – Organics International, based on national data sources and data from certifiers.
- Data as published February 2015 in FiBL & IFOAM (2015) The World of Organic Agriculture. Statistics and Emerging Trends 2015. Frick and Bonn
- > For updates check <u>www.organic-world.net</u>
- > This presentation is available online at: <u>http://www.organic-world.net/yearbook/yearbook2015/slide-presentations.html</u>
- > Texts and graphs: Helga Willer and Julia Lernoud; Research Institute of Organic Agriculture, FiBL, Frick, Switzerland
- Contact: Helga Willer, Research Institute of Organic Agriculture, FiBL, Frick, Switzerland, <u>helga.willer@fibl.org</u>
- © Research Institute of Organic Agriculture (FiBL), Frick, Switzerland, February, 2015



Acknowledgements*

 The Swiss State Secretariat of Economic Affairs SECO, Berne

> International Trade Centre ITC

- Nürnberg Messe, the organizers of the BioFach World Organic Trade Fair
- European market data: Co-funding from the European Union for the European data survey in the framework of the OrganicDatanetwork project
- > 200 experts from all parts of the world contributed to the FiBL-IFOAM survey 2015.

* See also disclaimer on last page of this slide show





The World of Organic Agriculture 2015

- The 16th edition of ,The World of Organic Agriculture', was published by FiBL and IFOAM in February 2015.*
- > Contents:
 - > Results of the survey on organic agriculture worldwide;
 - Organic agriculture in the regions and country reports;
 - Australia, Canada, the Pacific Islands, Mediterranean region, and The United States of America.
 - Chapters on the global market, standards & legislations, voluntary standards, PGS, European market and vegetables production in China
 - > Numerous tables and graphs.
 - > The book can be ordered via IFOAM.bio and shop.FiBL.org.

*Willer, H, Lernoud, J, (2015) The World of Organic Agriculture. Statistics and Emerging Trends 2015. FiBL, Frick, and, IFOAM – Organics International, Bonn



FIBL AND IFOAM

THE WORLD OF ORGANIC AGRICULTURE

STATISTICS & EMERGING TRENDS 2015







Website www.organic-world.net

Organic World

- Detailed statistics in excel format
- > Graphs & Maps
- > Data revisions
- News and background information

term from Mont 1940	En Yearback County His Personnel and Contact / Do Mrs	
Same - Inchasis - 2013 advan		
2013 edition	The World of Organic Agriculture 2013	The World of Organic Agriculture 201
2013 editor	The 1+th edition of "The Works of Organic Applications" will be launched at NoFeko 2013 at NumehropHesse, Numenberg, Germany. The presentation will be un Petruary 13, 2013, frien 3 to 2.43 pm, recent SC. Ptersburg. The 14th edition of The Workd of Organic Apriculture documents recent developments in global organic applications. It Individes contributions from resentations and the anglesis sector from throughout the workd and provided comprehensive angles for thing attributes and the anglesis sector from throughout the management, specific Information about land use in anglesic systems, numbers of farms and other operation types as well as selected market data.	
2011 editor		
2010 editor		
2008 editors		
2008 addres		
2909-2907		
Search	The book also certains information on the global market for organic food, the latest developments in organic certification, information on standards and regulations as well as insights into current and emerging trends for organic apriculture in Africa, Asia, Europe, Latin America, forth America and Oceania.	THE WORLD OF ORGANIC AGRICULTURE
Non-orderin in reglarization by	In addition, the volume contains a number of country reports: Albania, Australia, Canada, Hungary, Kisoovo, Montenegro, Serbia, Pacific Islamds, and the United States.	
FiBL		and the second second
25		<u> </u>
- se		* · · · · · · · · · · · · · · · · · · ·
		-
Constanting of the		
225		
INO/ACH		



5

About this presentation

- There are 3 presentations summarizing the key results of the FiBL-IFOAM survey on organic agriculture worldwide 2015 (data 2013). Apart from the global data, key results on crop and on regional data are presented.
- > More information is available at www.organic-world.net
- The following three presentations are available at <u>http://www.organic-world.net/yearbook/yearbook2015/slide-</u> <u>presentations.html</u>:
 - > Part 1: Global data 2013 and survey background
 - > Part 2: Land use and key crops in organic agriculture 2013
 - > Part 3: Organic agriculture in the regions 2013

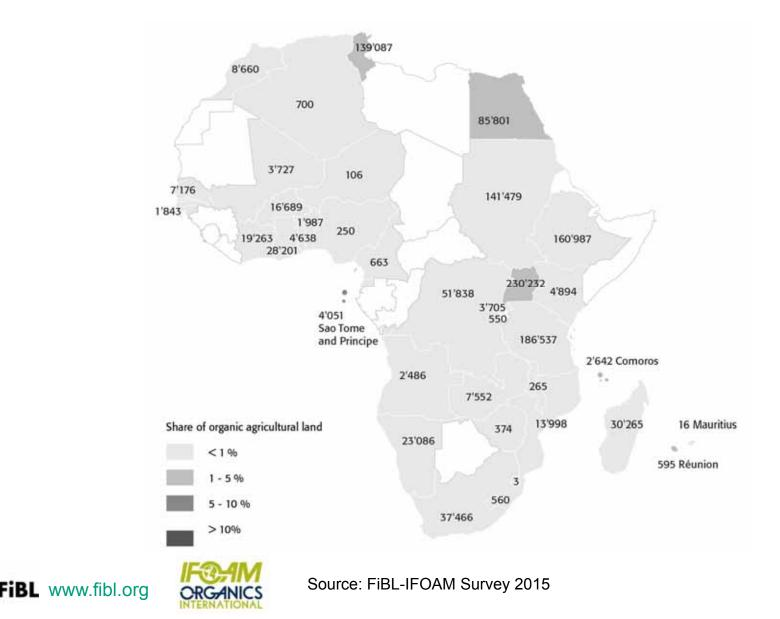


The 16th Survey on organic agriculture worldwide

- The 16th survey on organic agriculture worldwide was carried out by the Research Institute of Organic Agriculture FiBL in cooperation with the International Federation of Organic Agriculture Movements (IFOAM – Organics International) and further partners.
- > The survey was carried out between July 2014 and February 2015.
- > Data were received from 170 countries.
- > New countries included: Andorra, Bahamas, Iraq, Mayotte.
- > Updated data on area and producers were available for 129 countries.
- > Data were provided by almost 200 country experts (representatives from NGOs, certification bodies, governments, researchers).
- The following data were collected: Area data (including land use and crop details); Producers, other operator types; Domestic market values; Export and imports data; Livestock data (animal heads and production tones);
- > The results are published in the yearbook "The World of Organic Agriculture 2015" and at www.organic-world.net.



Africa: Organic agricultural land by country 2013



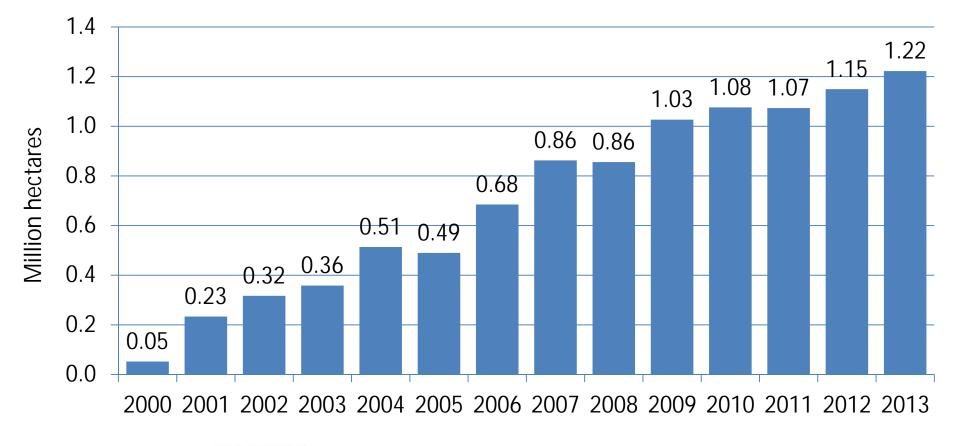
Organic agriculture in Africa 2013

- > In Africa, there were 1.2 million hectares of certified organic agricultural land (data 2013).
- > This constitutes about three percent of the world's organic agricultural land.
- > More than 572'000 producers were reported.
- The countries with the most organic land are Uganda (230'232 hectares), Tanzania (186'537 hectares), and Ethiopia (160'987 hectares).
- > The highest shares of organic land are in Sao Tome and Prince (7.2 percent), Egypt (2.3 percent), and Comoros (1.7 percent).
- > The majority of certified organic produce in Africa is destined for export markets.
- > The European Union, as the major recipient of these exports, is Africa's largest market for agricultural produce.



Africa: Development of organic agricultural land 2000-2013

Africa: Development of organic agricultural land 2000 to 2013 Source: FiBL-IFOAM-SOEL 2001-2015

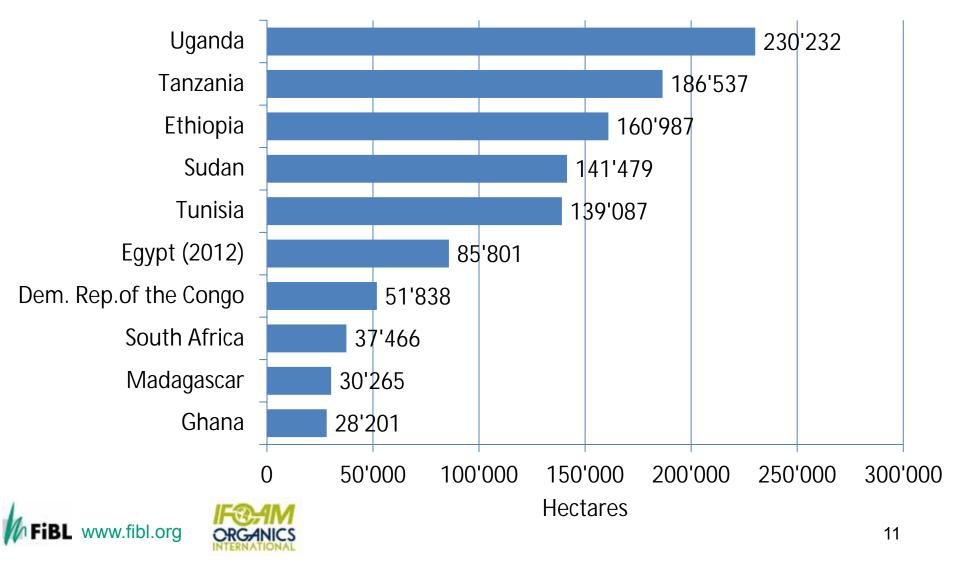




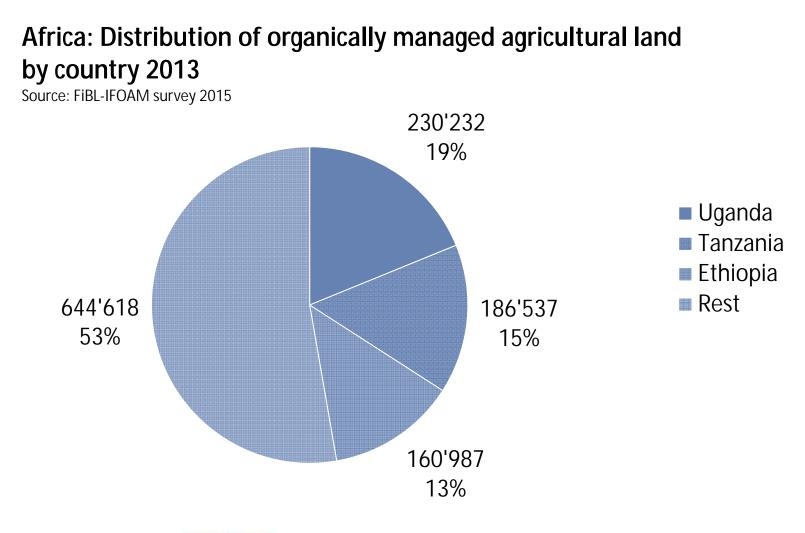
Africa: The ten countries with the most organic agricultural land 2013

Africa: The ten countries with the largest organic area 2013

Source: FiBL-IFOAM survey 2015



Africa: Distribution of organically managed agricultural land by country 2013



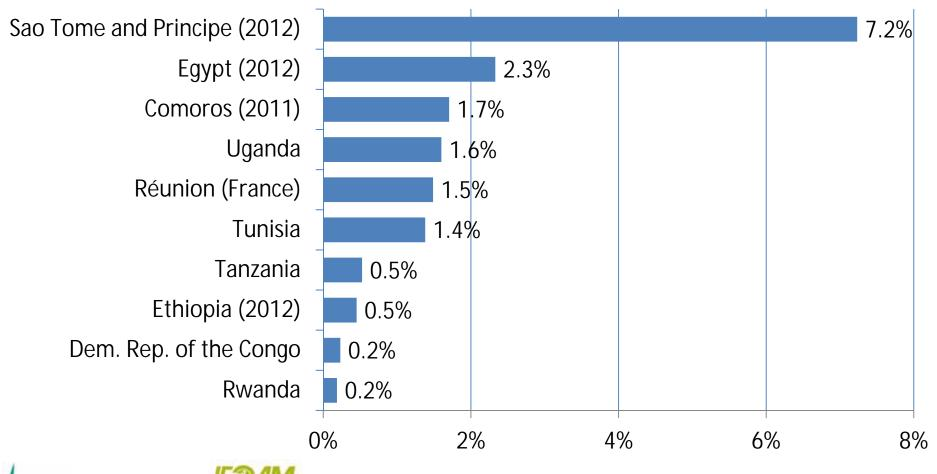


Africa: The ten countries with the highest shares of organic agricultural land 2013

Africa: The countries with the highest share of organic agricultural land 2013

Source: FiBL-IFOAM survey 2015

www.fibl.org

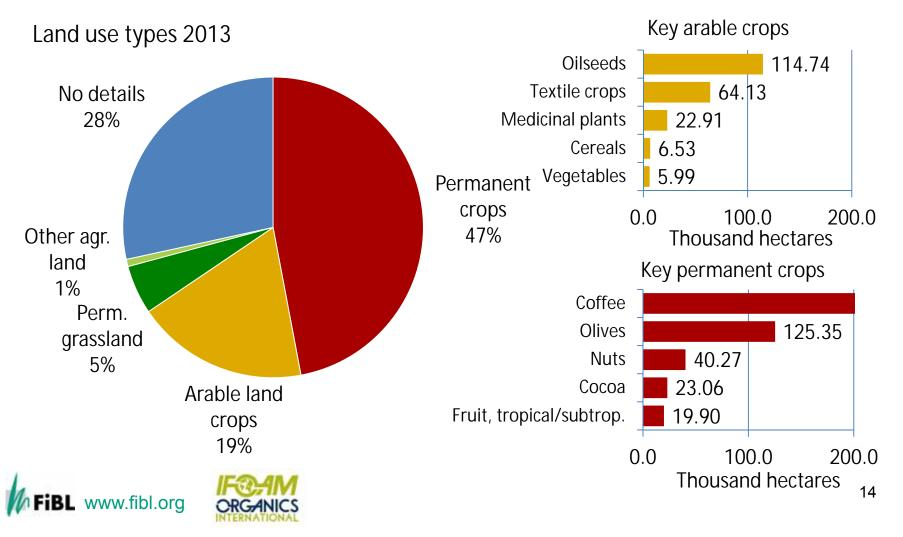


13

Africa: Use of organic agricultural land 2013

Africa: Use of organic agricultural land 2013

Source: FiBL-IFOAM Survey 2015; based on information from the private sector, certifiers, and governments.



Articles about Africa in the 2015 edition of "The World of Organic Agriculture"

 Latest Developments in Organic Farming in Africa, Jordan Gama



Asia: Organic agricultural land by country 2013







Source: FiBL-IFOAM Survey 2015, based on national sources and data from certifiers.

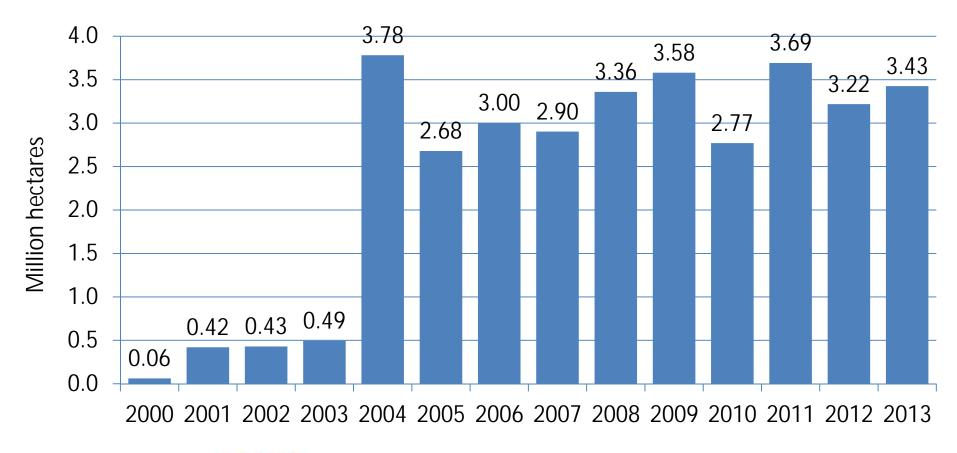
Organic Agriculture in Asia – Key Figures 2013

- > The total organic agricultural area in Asia was 3.4 million hectares in 2013.
- > This constitutes eight percent of the world's organic agricultural land.
- > There were more than 0.7 million producers reported.
- The leading countries by organic agricultural land are China (2.1 million hectares) and India (0.5 million hectares).
- Timor-Leste has the most organic agricultural area as a proportion of total agricultural land (almost seven percent).



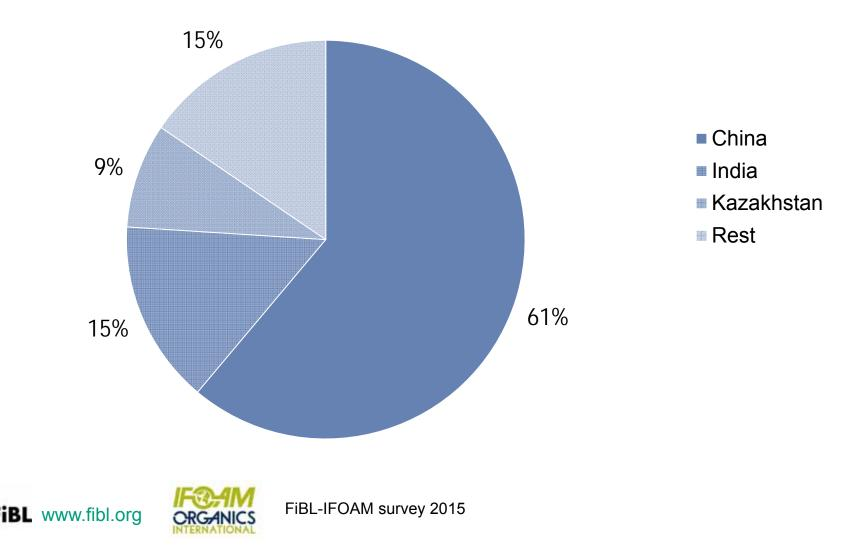
Asia: Development of organic agricultural land 2000-2013

Asia: Development of organic agricultural land 2000 to 2013 Source: FiBL-IFOAM-SOEL 2002-2015





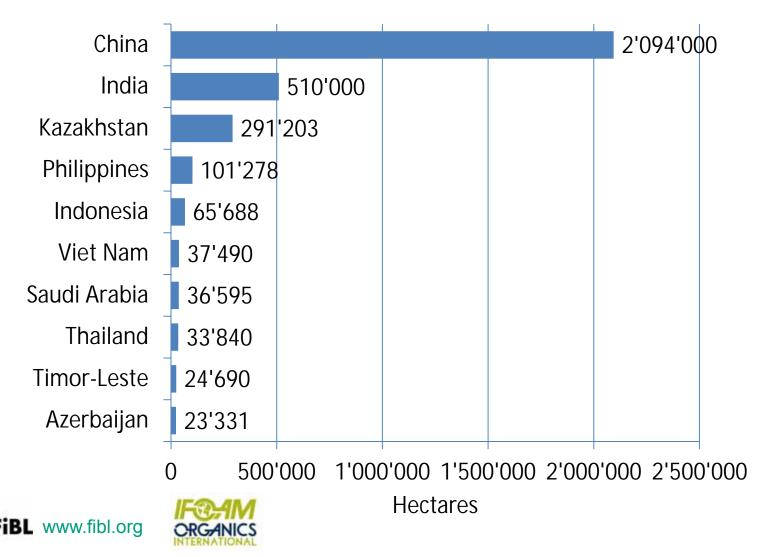
Asia: Distribution of organic agricultural land by country 2013 (total 3.4 million hectares)



Asia: The ten countries with the most organic agricultural land 2013

Asia: The ten countries with the largest organic area 2013

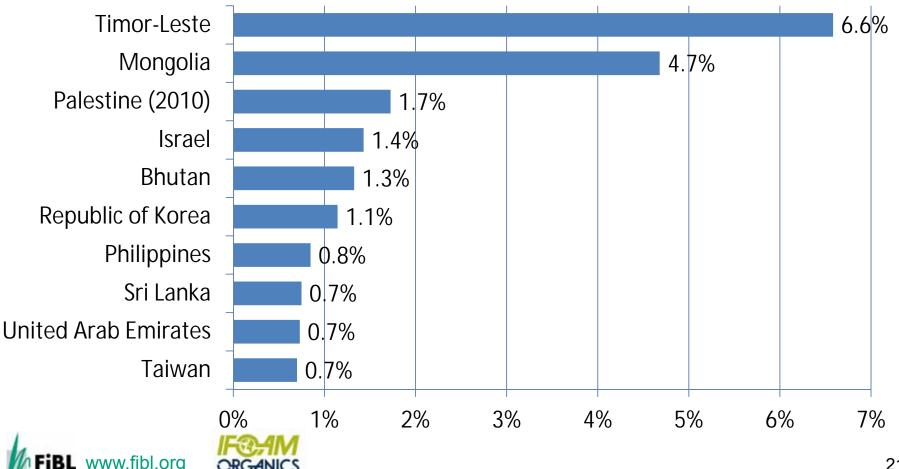
Source: FiBL-IFOAM survey 2015



Asia: The ten countries/territories with the highest shares of organic agricultural land 2013

Asia: The countries with the highest share of organic agricultural land 2013

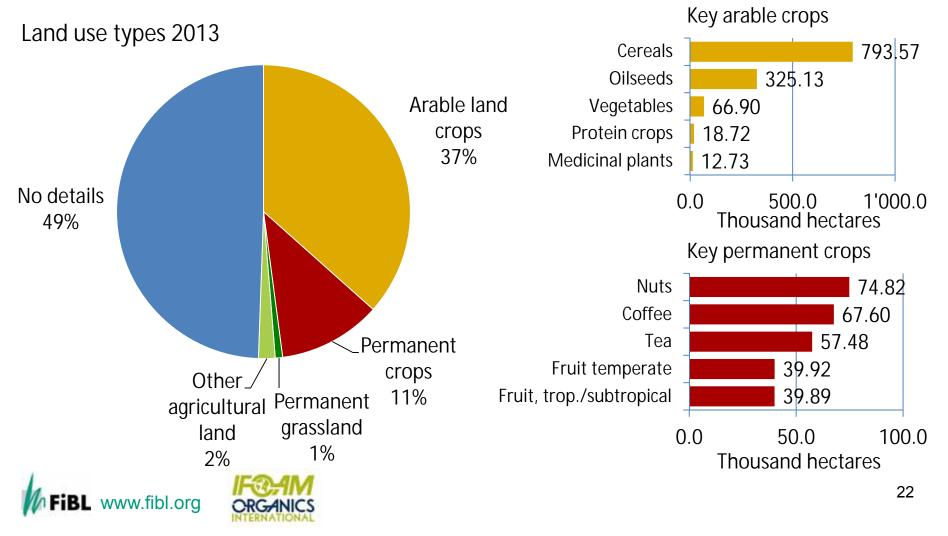
Source: FiBL-IFOAM survey 2015



Asia: Use of organic agricultural land 2013 (total: 3.4 million hectares)

Asia: Use of agricultural organic land 2013

Source: FiBL-IFOAM Survey 2015; based on information from the private sector, certifiers, and governments.



Articles about Asia in the 2015 Edition of "The World of Organic Agriculture"

- Organic Asia 2014
 Ong Kung Wai
- Statistics and Emerging Trends of Organic Vegetable
 Production in China
 Xue-qing He, Yu-Hui Qiao, Min Su, and Friederike Martin



Europe: Organic agricultural land by country 2013





Source: FiBL Survey 2015

Organic agriculture in Europe: Key data/indicators 2013

- > 11.5 million hectares of agricultural land are organic (including in conversion areas).
- > This constitutes 2.4 percent of the agricultural land in Europe.
- > The organic agricultural land increased by 0.18 million hectares or three percent in 2013.
- > More than 330'000 producers were reported.



Organic agriculture in the European Union: Key data/indicators 2013

- > 10.2 million hectares of agricultural land are organic (including in conversion areas).
- > This constitutes 5.7 percent of the agricultural land in the European Union.
- > The organic agricultural land increased by 0.16 million hectares or three percent in 2013.
- > Almost 260'000 producers were reported.



Organic market in Europe: Key data/indicators 2013

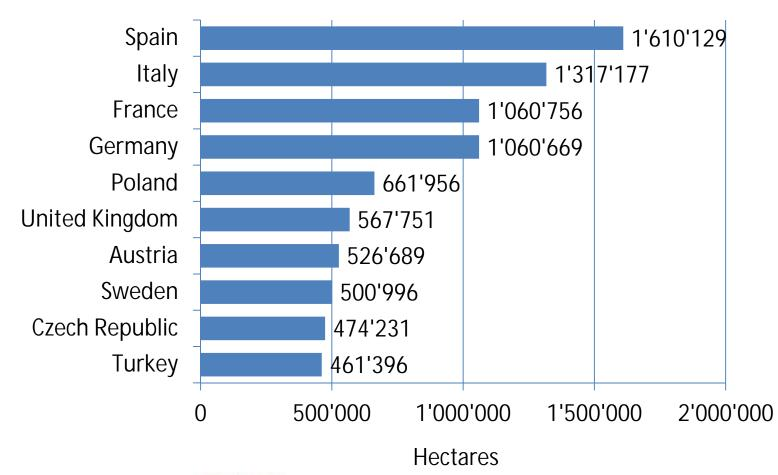
- > The European market was 24.3 billion euros; six percent more than in 2012.
- The largest market for organic products in 2013 was Germany with a turnover of 7.6 billion euros, followed by France (4.4 billion euros) and the UK (2.2 billion euros).
- As a portion of the total market share, the highest levels have been reached in Denmark, Austria and Switzerland, with six percent or more for organic products. The highest per capita spending is also in these countries and in Luxembourg.



Europe: The ten countries with the most organic agricultural land 2013

Europe: The ten countries with the largest organic area 2013

Source: OrganicDataNetwork-FiBL-AMI survey 2015 based on national data sources and Eurostat



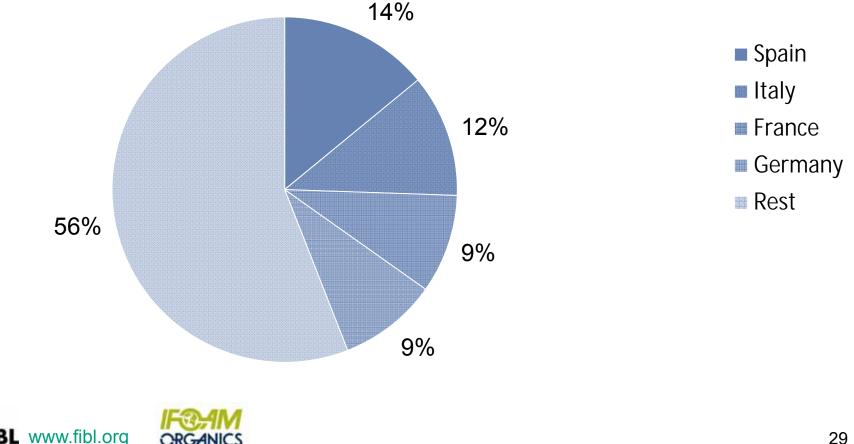




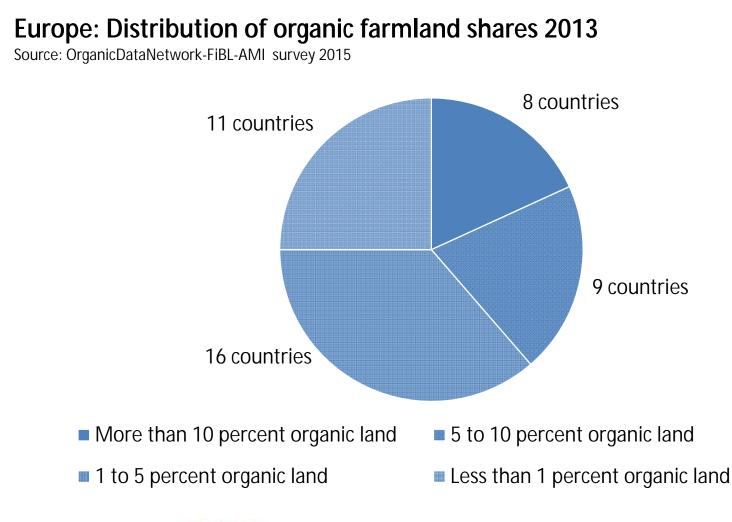
Europe: Distribution of organically managed agricultural land by country 2013

Europe: Distribution of organically managed agricultural land by country 2013 (Total: 11.5 million hectares)

Source: OrganicDataNetwork Survey 2015 based on national data sources and FiBL-AMI survey 2015



Europe: Distribution of shares of organic land 2013

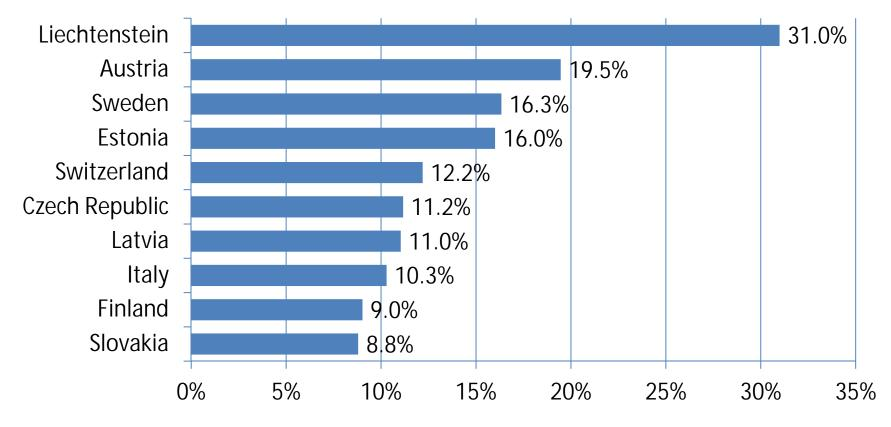




Europe: The ten countries with the highest shares of organic agricultural land 2013

Europe: The countries with the highest share of organic agricultural land 2013

Source: OrganicDataNetwork Survey 2015 based on national data sources and FiBL-AMI survey 2015

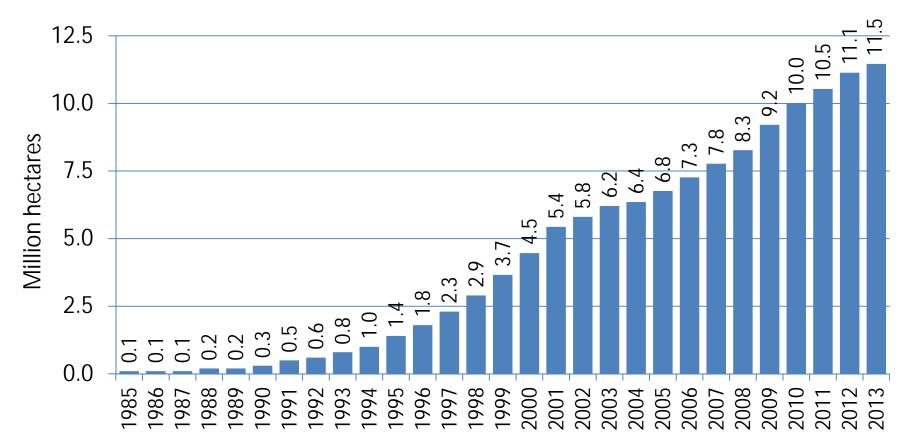




Development of the organic agricultural land in Europe 1999-2013

Europe: Development of organic agricultural land 1985-2013

Source: Lampkin, Nic and FiBL-AMI-OrganicDataNetwork Surveys, based on national data sources and Eurostat

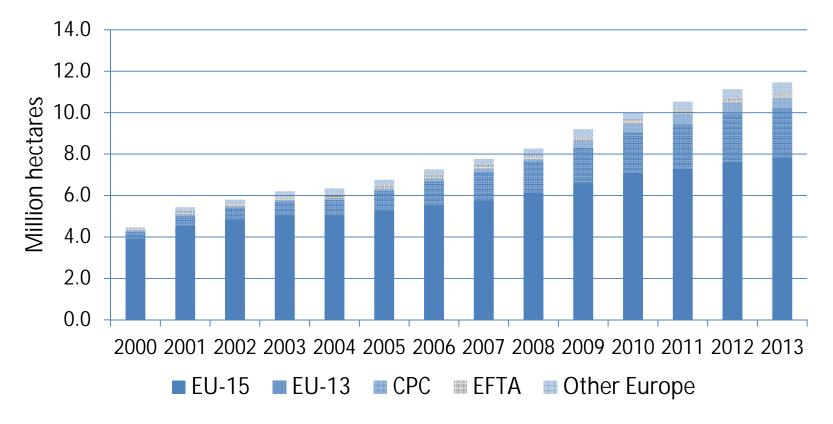




Europe: Growth of organic agricultural land by country group 2000-2013

Europe: Growth of organic farmland by country group 2000-2013

Source: Nic Lampkin, FiBL-AMI-OrganicDataNetwork survey

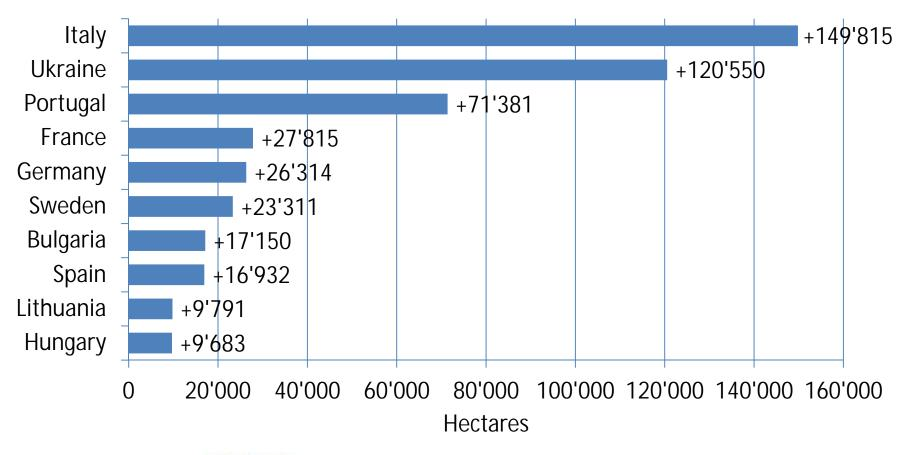




Europe: The 10 countries with the highest growth of organic agricultural land in 2013

Europe: The 10 countries with the highest growth of organic agricultural land in 2013

Source: OrganicDataNetwork – FiBL-AMI survey 2015 based on national data sources





Europe: Use of organic agricultural land 2013 (total: 11.5 million hectares)

Key arable crops Land use types 2013 Green fodder 1'910.4 Other agr. Cereals 844.6 No details land Protein crops 226.9 5% 2% **Oilseeds** 190.4 Permanent_ Vegetables 105.1 crops 1'000 2'000 3'000 11% n Permanent Thousand hectares grassland Key permanent crops 42% Olives 478.44 258.35 Grapes Nuts 187.52 Fruit, temperate 138.57 37.35 Citrus fruit Arable crops 200 400 600 0 40% Thousand hectares 35 www.fibl.ora

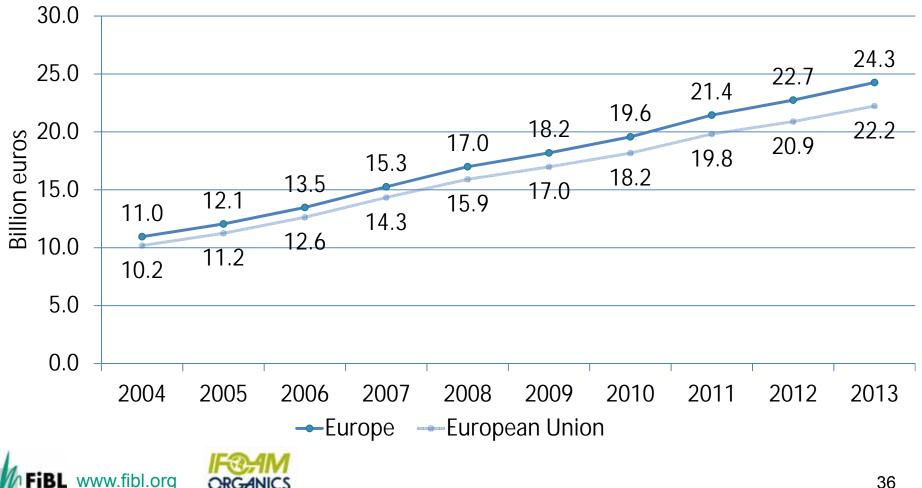
Europe: Use of agricultural organic land 2013

Source: Source: OrganicDataNetwork-FiBL-AMI Survey 2015

Europe and European Union: Growth of the Organic Market 2004-2013

Europe and European Union: Market development 2004-2013

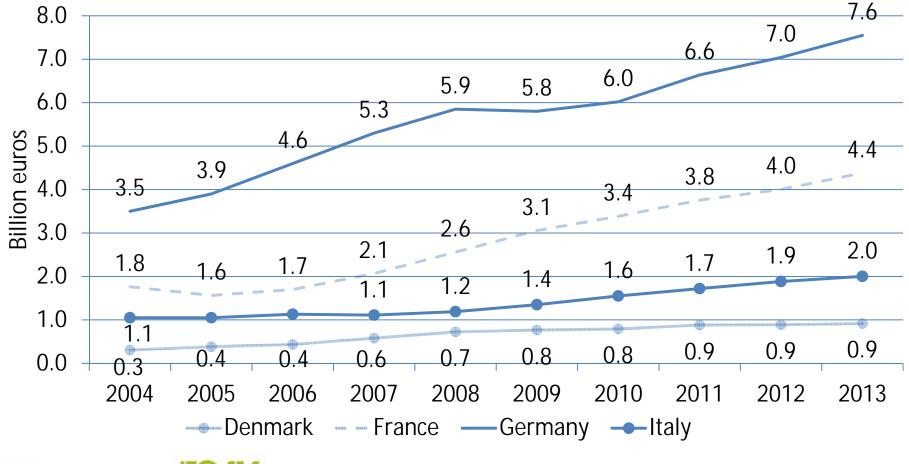
Source: FiBL-AMI Surveys 2006-2012, OrganicDataNetwork Surveys 2013-2015



Development of the organic market in selected European countries 2004-2013

European Union: Market development in selected countries 2004-2013

Source: AMI, Germany; Agence Bio France, AssoBio, Italy; LF Denmark

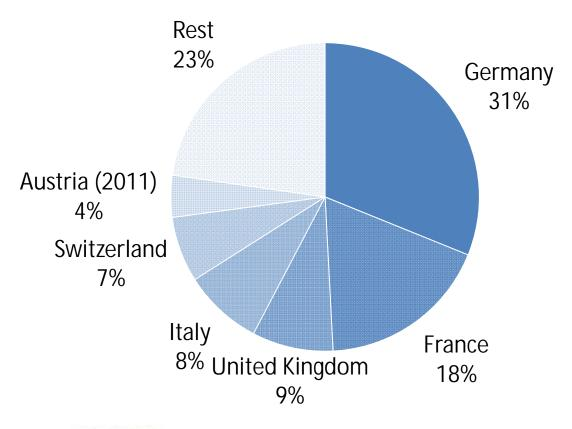




Europe: Distribution of sales of organic food and drink by country 2013 (total: 24.3 billion euros)

Europe: Distribution of organic retail sales 2013 (total sales: 24.3 billion euros)

Source: FiBL-AMI Survey 2015

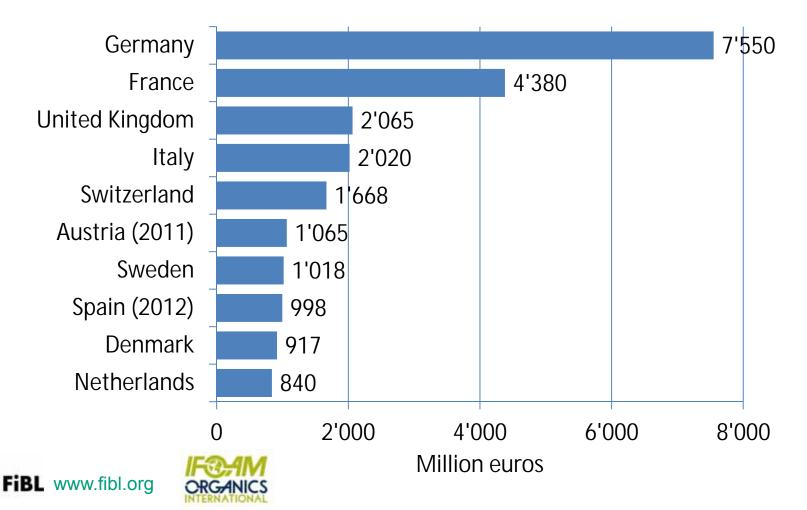




The European market for organic food and drink: The countries with the highest sales 2013

Europe: The ten countries with the largest markets for organic food and beverages 2013

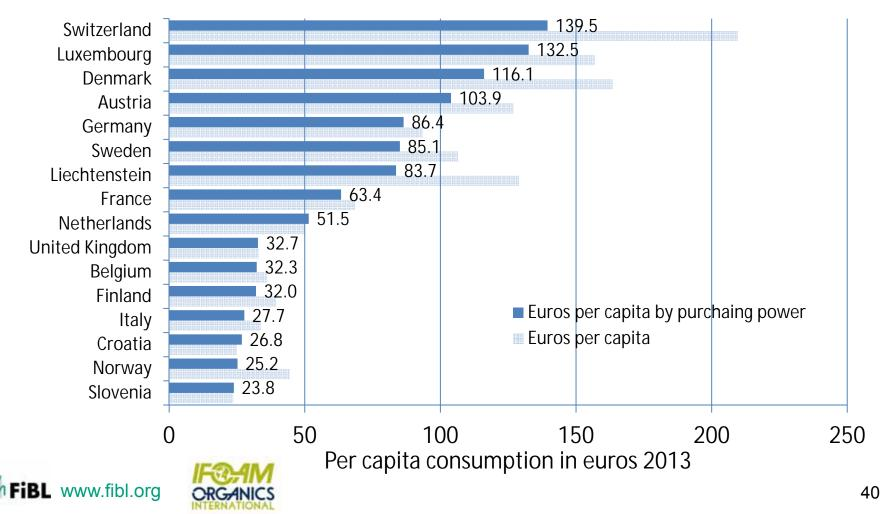
Source: OrganicDataNetwork Survey 2015 based on national data sources and FiBL-AMI survey 2015



Europe: The countries with the highest per-capita consumption adjusted by purchasing power 2013

Europe: The countries with the highest per-capita consumption adjusted by purchasing power 2013

Source: OrganicDataNetwork-FiBL-AMI Survey 2013



Articles about Europe in the 2015 Edition of "The World of Organic Agriculture"

- Organic Farming in Europe
 Helga Willer amd Stephen Meredith
- Organic Farming and Market Development in Europe Helga Willer and Diana Schaack



Latin America/Caribbean: Organic agricultural land by country 2013





Latin America: Key figures 2013

- In Latin America, more than 200'000 producers managed
 6.6 million hectares of agricultural land organically in
 2013.
- This constitutes 15 percent of the world's organic land and 1.1 percent of the regions agricultural land.
- The leading countries are Argentina (3.2 million hectares), Uruguay (0.9 million hectares), and Brazil (0.7 million hectares).
- The highest shares of organic agricultural land are in the Falkland Islands/Malvinas (36.3 percent), French Guiana (11.9 percent), and the Dominican Republic (9.3 percent).





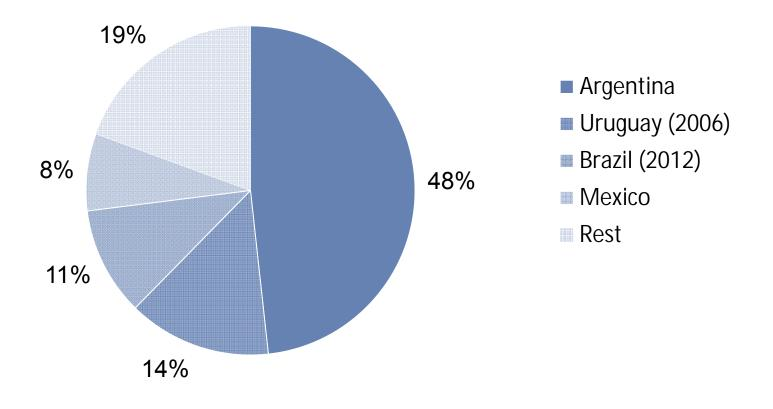
Latin America: Key figures 2013

- Most organic products from Latin American countries are sold on the European, North American or Japanese markets. Popular goods are especially those that cannot be produced in these regions, as well as off-season products.
- > Thus, the development of robust local markets is still a major challenge, without which the sustainability of organic production cannot be achieved. Important crops are tropical fruits, grains and cereals, coffee, cocoa, sugar, and meats. Most organic food sales in the domestic markets of the countries occur in major cities.



Latin America/Caribbean: Distribution of organic agricultural land by country 2013

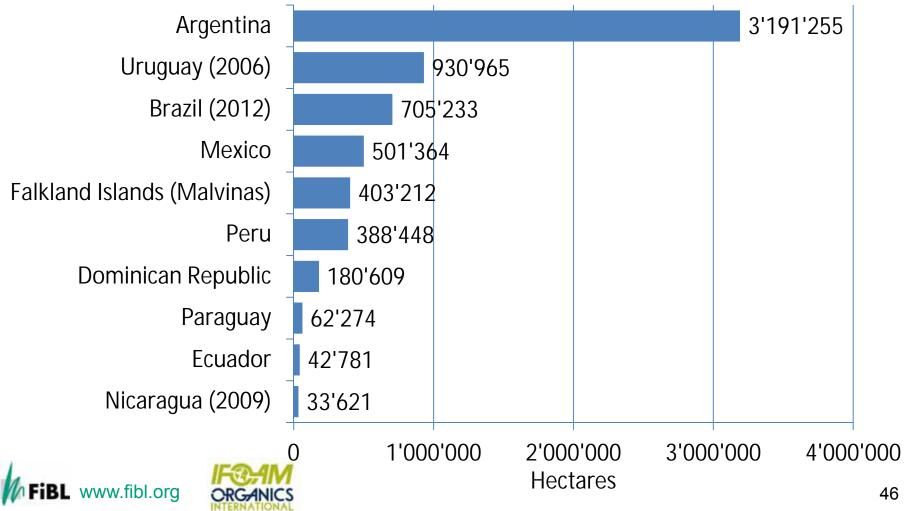
Latin America/Caribbean: Distribution of organic agricultural land by country 2013 (total: 6.4 million hectares)





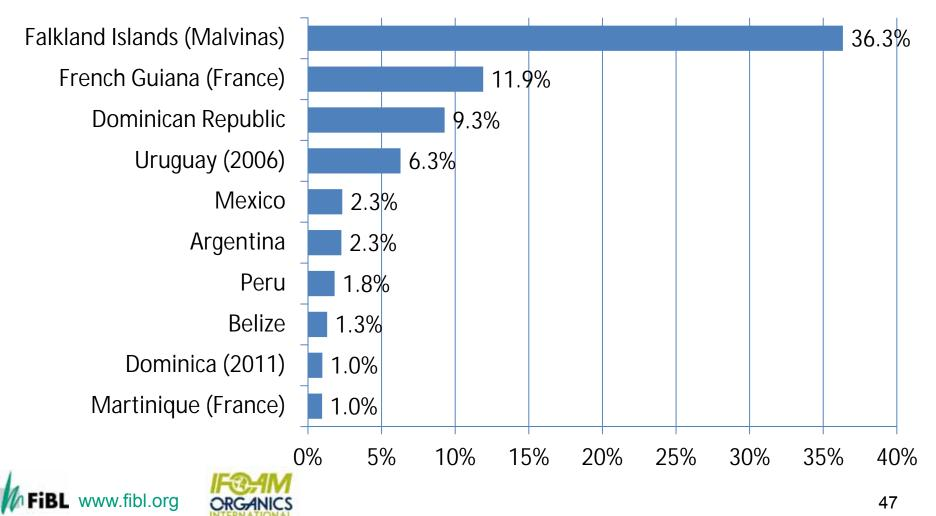
Latin America and Caribbean: The ten countries with the largest organic areas 2013

Latin America and Caribbean: The ten countries with the largest organic area 2013



Latin America: The ten countries with the highest shares of organic agricultural land 2013

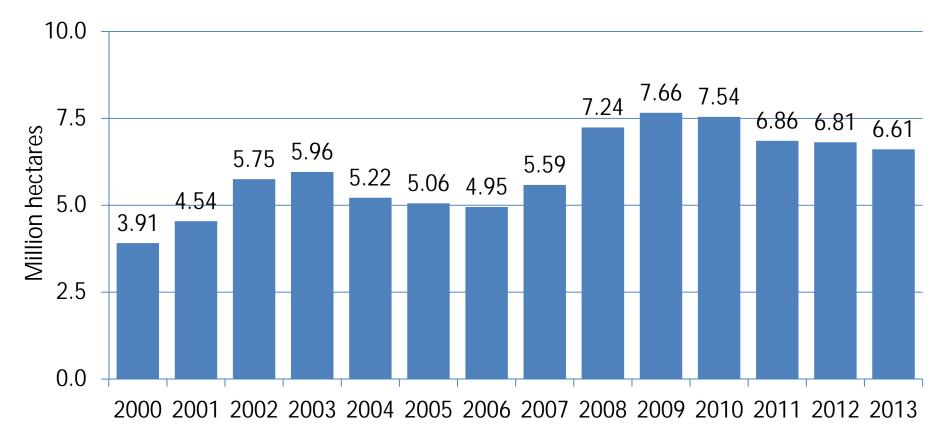
Latin America and Caribbean: The countries with the highest share of organic agricultural land 2013



Latin America: Development of organically managed agricultural land 2000-2013

Latin America and Caribbean: Development of organic agricultural land 2000 to 2013

Source: FiBL-IFOAM-SOEL 2002-2015

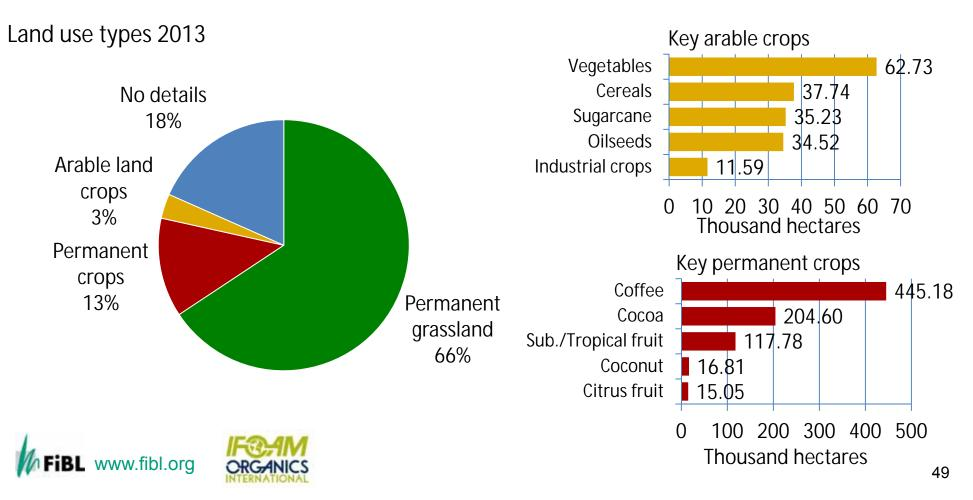




Latin America: Use of organic agricultural land 2013 (total: 6.6 million hectares)

Latin America and Caribbean: Use of agricultural organic land 2013

Source: FiBL-IFOAM Survey 2015; based on information from the private sector, certifiers, and governments.



Articles about Latin America and the Caribbean in the 2015 Edition of "The World of Organic Agriculture"

Organic Agriculture in Latin America and the Caribbean
 Patricia Flores Escudero



North America: Organic agricultural land by country 2013





Source: USDA and COTA 2015

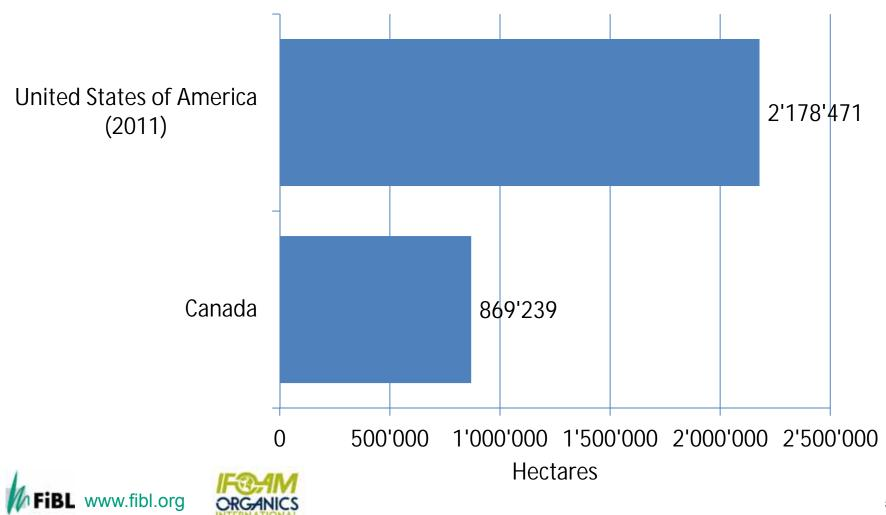
Organic Agriculture in North America: Key figures 2013

- In North America, 3 million hectares are managed organically, of these are two million in the United States and more than 0.8 million in Canada.
- This represents 0.7 percent of the total agricultural area in the region and 7 percent of the world's organic agricultural land.
- In 2013, the organic market continued to grow in North America, reaching almost 27 billion euros. In Canada, the organic market grew by 10 percent in 2013, and in the United States the organic market grew by almost 11.5 percent. The United States is the largest single organic market in the world, and North America continues to be the continent with the largest organic market.



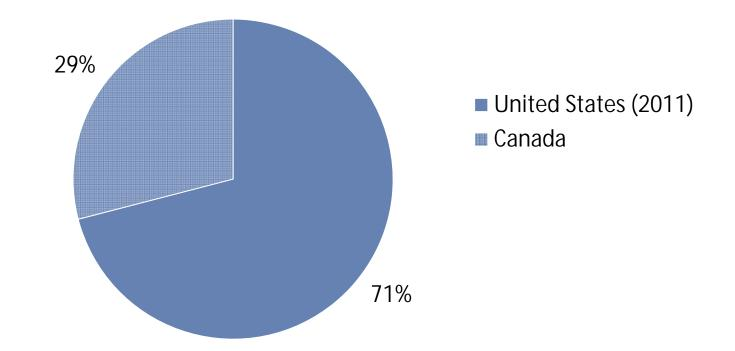
North America: Organic agricultural land 2013

Organic Agriculture in North America 2013



North America: Distribution of organic agricultural land by country 2013 (Total: 3 million hectares)

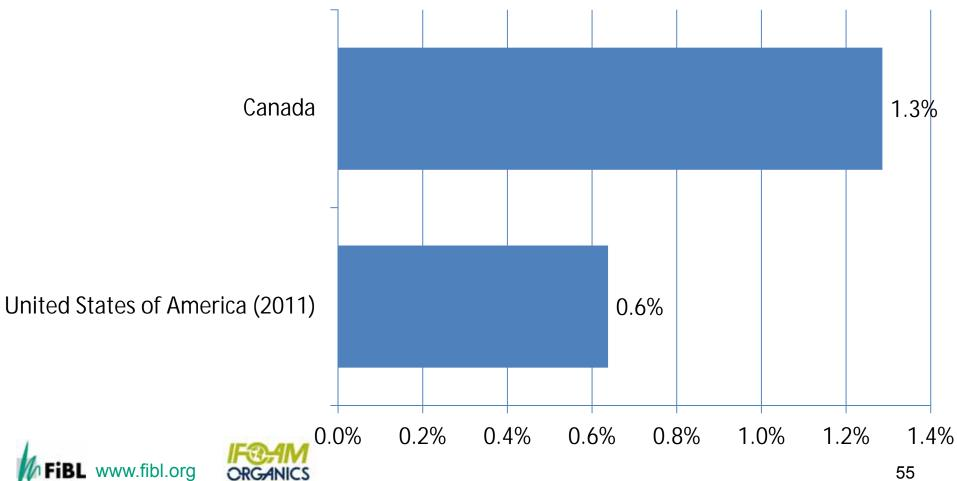
North America: Distribution of organic agricultural land by country 2013 (Total: 3 million hectares)





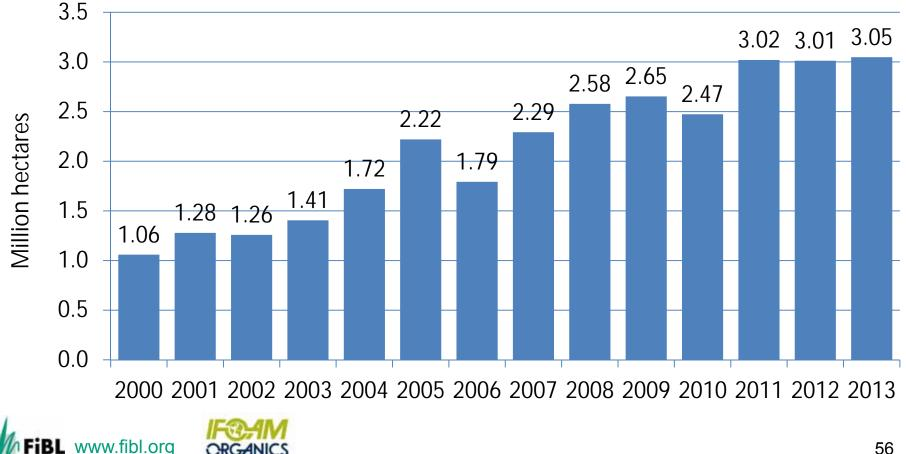
North America: Shares of organic agricultural land 2013

North America: Organic share of total organic agricultural Land 2013



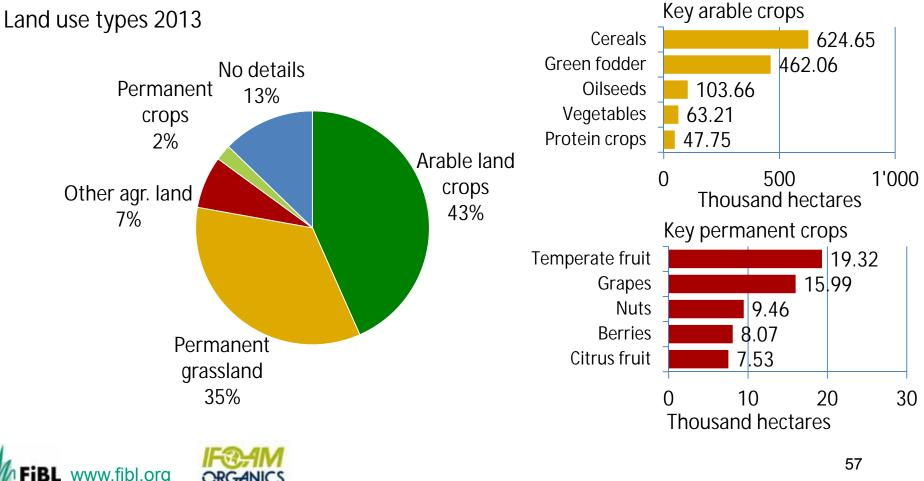
North America: Development of organic agricultural land 2000-2013

North America: Development of organic agricultural land 2000-2013 Source: COG-COTA and USDA



North America: Use of organic agricultural land 2013 (total: 3 million hectares)

North America: Land use in organic agriculture 2013



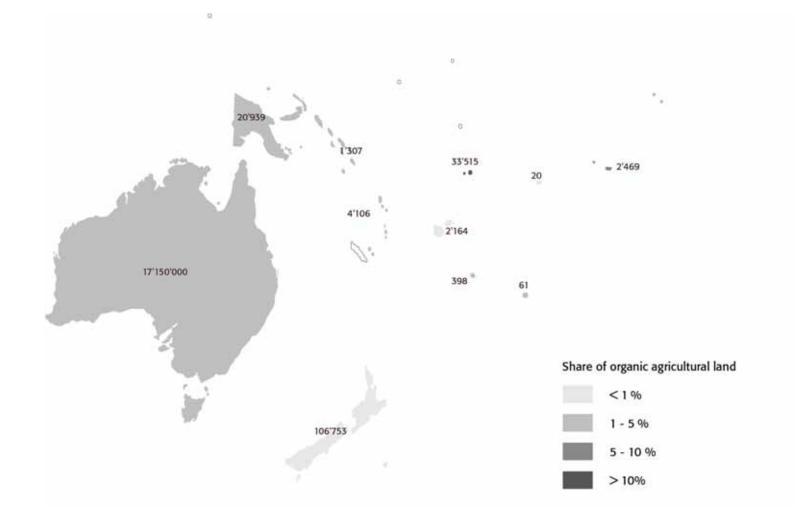
Articles about North America in the 2015 Edition of "The World of Organic Agriculture"

- > 2014 Farm Bill was a Major Milestone for the U.S.
 Organic Sector
 Barbara Fitch Haumann
- > Canada

Matthew Holmes and Marie-Eve Levert



Oceania: Organic agricultural land by country 2013





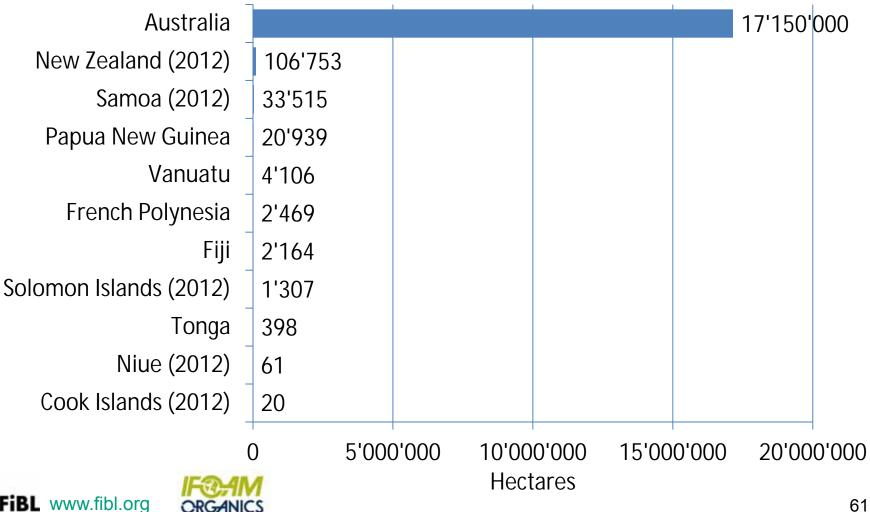
Organic agriculture in Oceania: Key figures 2013

- > This region includes Australia, New Zealand, and the Pacific Islands.
- Altogether, there are almost 23'000 producers, managing 17.3 million hectares. A growth of over 5 million hectares was reported in 2013. This increase should be attributed to an update of the Australian area data, where five million hectares more were reported, due to rangeland areas coming into organic production, after some years of no data updates.
- > This constitutes 4.1 percent of the agricultural land in the area and almost 40 percent of the world's organic land.
- Ninety-nine percent of the organic land in the region is in Australia (17.2 million hectares, 96 percent of which is extensive grazing land), followed by New Zealand (106'753 hectares), and Samoa (33'515 hectares).
- The highest shares of all agricultural land are in Samoa (11.8 percent), followed by French Polynesia (5.5 percent), Australia (4.2 percent) and Vanuatu (2.2 percent).



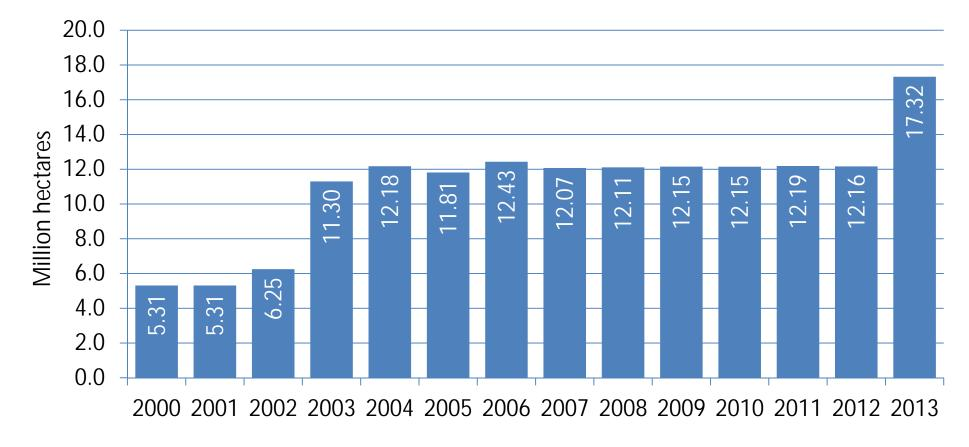
Oceania: Organic agricultural land 2013

Oceania: Organic agricultural land by country 2013



Oceania: Development of organic agricultural land 2000-2013

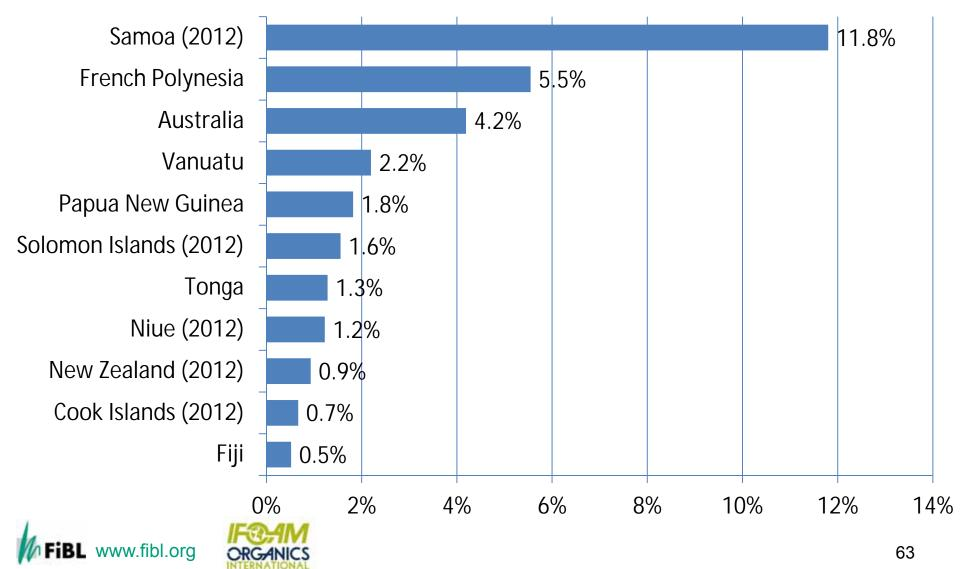
Oceania: Development of organic agricultural land 2000-2013 Source: FiBL-IFOAM-SOEL 2002-2015





Oceania: Shares of organic agricultural land 2013

Oceania: Share of organic agricultural land 2013



Oceania: Use of organic agricultural land 2013 (total: 17.3 million hectares)

Oceania: Use of organic agricultural land 2013 Source: FiBL-IFOAM survey 2015

3%

- Permanent grassland (ha)
- Agricultural land, no details (ha)





Articles about Oceania in the 2015 Edition of "The World of Organic Agriculture"

- Organic at all-time high in Australia
 Australian Organic
- The Pacific Islands
 Karen Mapusua



References and data sources

- FiBL* and IFOAM** (2015): Data on organic agriculture world-wide. In: FiBL& IFOAM (2015): The World of Organic Agriculture. Statistics and Emerging Trends. Frick and Bonn
- FiBL*, AMI*** and IFOAM**: Organic market data. In: FiBL& IFOAM (2015): The World of Organic Agriculture. Statistics and Emerging Trends. Frick and Bonn
- Willer, Helga and Julia Lernoud (2015): Current Statistics on Organic Agriculture Worldwide: Organic Area, Producers, Markets and Selected Crops. In: FiBL& IFOAM (2015): The World of Organic Agriculture. Statistics and Emerging Trends 2015. Frick and Bonn.
- For detailed data sources by country please check <u>http://www.organic-world.net/statistics/statistics-data-sources.html?L=2</u>
- *FiBL= Research Institute of Organic Agriculture, Switzerland;
 **IFOAM = International Federation of Organic Agriculture Movements, Germany;
 ***AMI = Agricultural Information Company, Germany
- > More information at http://www.organic-world.net/yearbook/yearbook2015.html



More information

- More information (PDF, data sources, graphs) at <u>http://www.organic-world.net/yearbook/yearbook2015.html</u>
- Contact
 Helga Willer
 Research Institute of Organic Agriculture (FiBL)
 5070 Frick
 Switzerland
 helga.willer@fibl.org



Disclaimer

- All of the results contained in this slide show have been compiled by the Research Institute of Organic Agriculture (FiBL) and the International Federation of Organic Agriculture Movements (IFOAM). However, the possibility of mistakes cannot be ruled out entirely. Therefore, they are not subject to any obligation and make no guarantees whatsoever regarding any of the statements or results in this work; neither do they accept responsibility or liability for any possible mistakes, nor for any consequences of actions taken by readers based on statements or advice contained therein.
- This document has been produced with the support of the Swiss State Secretariat for Economic Affairs (SECO), the International Trade Centre (ITC) and NürnbergMesse. The views expressed herein can in no way be taken to reflect the official opinions of SECO, ITC or NürnbergMesse.
- Some work for this publication was undertaken as part of the research project titled "Data network for better European organic market information" (OrganicDataNetwork). This project has received funding from the European Union's Seventh Framework Programme for research, technological development and demonstration under grant agreement no 289376. The opinions expressed in this contribution are those of the authors and do not necessarily represent the views of the European Commission.

